

SUZHOU COZY HOUSE EQUIPMENT CO.,LTD. SUZHOU COZY INTERNATIONAL HOUSE TECH.CO.,LTD.

Add:NO.3 1201,Jundi Business Plaza, NO.3 Weihua Rd, Suzhou Industrial Park, Suzhou, Jiangsu, China

Tel:+86-512-62720236

E-mail:3068@chinacozy.co

Note: this text is for reference only, not as the basis for signing the contract.



PREFAB ATHROOM UNIT

CONTENTS

01

ADVANTAGE

PREFAB BATHROOM UNIT

02

PREFAB BATHROOM UNIT

Industrial integrated production
SMC
SMC floor
Whirlpool drain

009	Product model
010	
010	BUJ1624Z
011	BUJ1624F
011	BUJ1622
012	BUJ1620
012	BUJ1618
013	BUJ1616
013	BUJ1424
014	BUJ1420
014	BUJ1326
015	BUJ0812-Toilet
015	09series-Toilet
016	08/09series-Shower
017	Standard parts
019	Color options

HOZY SERIES

 021
 Product model

 022
 BUH1620

 022
 BUH1420

 023
 BUH1418

 023
 BUH1416

 024
 BUH1216

 025
 Standard parts

 026
 Color options

LUZY SERIES

 029
 Product model

 030
 BUL1420

 031
 BUL1418

 031
 BUL1218maihe

 032
 BUL1218

 033
 BUL1217

 033
 BUL1215

 034
 BUL1014

 034
 BUL0818

 035
 BUL1020

 035
 BUL1020jinjiang

▼ 03 TECHNICAL POINTS

067 Architecture point

04

ABOUT US

071 Company profile

073 Partner

- 067 Water supply and drain away point
- 068 Heating and ventilate point
- 068 Electric appliance point
- 069 Construction point
- BUL1220
 BUL1316
 BUL1419
 BUL1419injiang
 BUL1618
 BUL1618gelin
 BUL1620
 BUL1624
 BUL1720tinhe
 BUL1720yihe
 Candard parts
 Color options

ANZY SERIES

 045
 Product model

 046
 BUN1624

 047
 BUN1622

 047
 BUN1418

 047
 BUN1218

 049
 Color options

LOZY SERIES

Product model
 BUE1624
 BUE1422
 BUE1416
 BUE1224
 BUE1220
 BUE1219
 BUE1022
 Color options
 Technical drawings

SUZY SERIES

059 Space layout
060 BUX1624
060 BUX1418
061 BUX1424
061 BUX1524
062 BUX1618
063 Color options

Industrial integrated production


3000 ton press machine

Higher than industry standard, it produce SMC products with high density and strength, durable quality.

AMADA machine

A production line of VCM, with international top CNC machine, bending machine, laser cutting machine etc., which achieve production tasks in high efficiency and high quality way!





Robot manipulation

Firstly realize mechanized operation, improve work effciency and reduce human error.



Germany brand HOMAG machine

Wood production line adopt CNC technology and information management, and load electronic dog, which dock computer and production equipment seamless, and make production rate 100% accurate!

Mature plating mould

Do ultimate research on mould structure, texture, plating, temperature etc., break through technology bottleneck, fill the gaps in the domestic mold technology.





SMC short for Sheet Molding Compound is a composite material---unsaturated polyester glass fiber reinforced sheet molding compound, which is one-step molded with a high temperature.











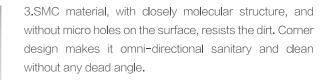
01 | ADVANTAGE



1. Without any harmful gases such as formaldehyde, without any radiation pollution of ceramic tile. Environ-mental friendly, and can be implemented "install and play".



2.Product contamination resistance test, recovery rate is up to 90%



4.Unlike the cold and hard ceramic tile, SMC not only felt gentle but also preventing slippery, more over it has functions to massage the feet and of anti knocking.




SMC floor

Water flow schematic of waterproof floor

COZY's SMC waterproof floor has good hydraulic conductivity, it increase contact surface with water drop. When water is flowing, water residual is samll. COZY floor structure has 10% of water slope, which make water flowing faster.







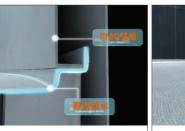
flow over

Water stack on the surface

5 minutes later, water



2 hours later, the surface of waterproof floor will be dry and clean

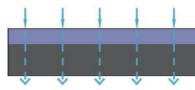


Waterproof floor is press molding at one time, with unique turn-ups water lock design, no leakage, eradicate the ills of traditional bathroom leakages.

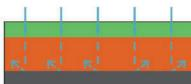
Circular-arc corner desing, with no dead angle, is sanitary and clean.

warm feeling from SMC floor

Compare with traditional cold tile floor, high-quality SMC material is warm, and can be tread on the ground with barefoot even in winter.




ceramic tile The heat is directly lost



SMC With unique surface technology, it can better prevent heat emitted, keep bathroom very warm.

01 | ADVANTAGE





Unique wearproof surface, with molecular structure, make bathroom lasting new.




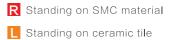












Whirlpool drain

Odor-resistant After thousands of rigid test Eliminated pungent odor Give you a fresh and healthy space




prevent sewer Odor-resistant



clogging and it's easy to clean.

With a 50~70 mm drain water seal, it Three layer filters can avoid hair Our drain has international leading technology, with anti blocking function, floor drain rate is higher than the national standard, and is more scientific.





JUZY **SERIES**

Standard parts **Color options Technical drawings**

Quality life comes from the details of life. The bathroom is small, but there is a lot of learning in it.

Every design, every technology, is just for you The best bath experience allows you to enjoy the quality life of the "bath".

Product Model





_BUJ1620

_BUJ1618

_BUJ1616

_BUJ1424

_BUJ1420

_BUJ1326

_BUJ0812 wc

_09 wc BUJ0911/0912 0914/0915

_08/09 shower BUJ0812/0911 0912/0914/0915





BUJ1620

BUJ1424

BUJ0812 wc

BUJ1622



BUJ1616



BUJ1326



BUJ1624F



BUJ1618



BUJ1420



09 wc BUJ0911/0912 0914/0915



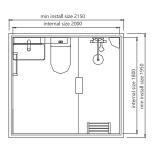
08/09 shower BUJ0812/0911/0912 0914/0915

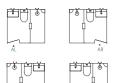




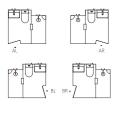
02 | PREFAB BATHROOM UNIT







300*800mm shaft available

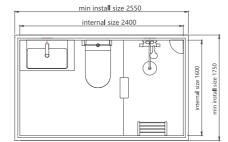


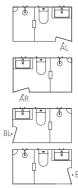
BUJ1624Z





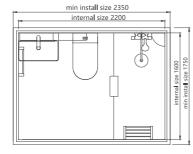
BUJ1624F

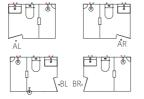






BUJ1622





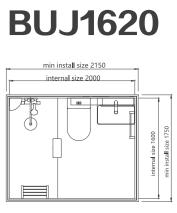
300*800mm shaft available θĔ

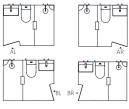




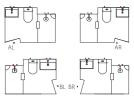


02 | PREFAB BATHROOM UNIT






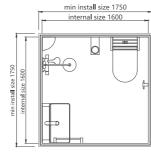
300*800mm shaft available

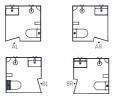






BUJ1616

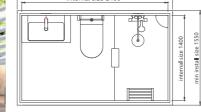


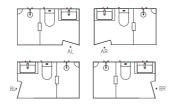


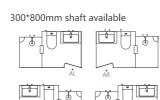
300*800mm shaft available Ē ē pā 🖻 ÂL Þ. pë 🖻 ۲¥ ۲ Þ



BUJ1424 min install size 2550 internal size 2400





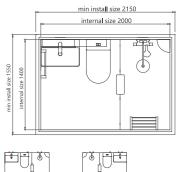


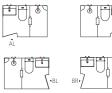
- 11 C-)= The second



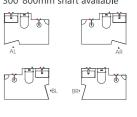
02 | PREFAB BATHROOM UNIT







300*800mm shaft available

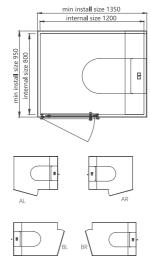





013•014

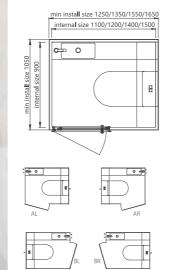



BUJ0812wc





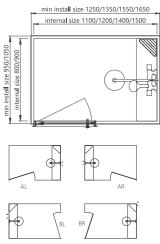






02 | PREFAB BATHROOM UNIT





Standard parts

_ JUZY SERIES

Bathroom Pendant



NO: 070101074 Name: triangle supporter Spec: 200*200*290 chrome plated brass



Name: towel rail Spec: L=400 chrome plated brass



NO: 070102013 Name: shower rail Spec: L=400 chrome plated brass



NO: 070105019 Name: paper winder Spec: chrome plated brass





NO: 050301091 Name: faucet tap Spec: ART2541



NO: 050302097 Name: shower bath Spec: ART1794

WC



NO: 050101205 Name: closestool Spec: 8651 the drainer 305mm



NO: 050101015 Name: closestool Spec: 618 the drainer 305mm

Basin cabinet



NO: 130701367

NO: 130701368 Name: basin cabinet(A) Spec: 800shower cabinet, mirror, wash basin

NO: 130701376 Name: basin cabinet(D) Spec: 1100shower cabinet, mirror, wash basin

NO: 130701370 Name: basin cabinet(E) Spec: 600shower cabinet, mirror, wash basin







02 | PREFAB BATHROOM UNIT



Name: basin cabinet(B) Spec: 800shower cabinet, mirror, wash basin





NO: 130701373 Name: basin cabinet(C) Spec: 1100shower cabinet, mirror, wash basin




NO: 130701371 Name: basin cabinet(F) Spec: 800shower cabinet, mirror, wash basin



NO: 130701374 Name: basin cabinet(G) Spec: 900shower cabinet, wash basin

color options



HOZY SERIES

Standard parts Color options Technical drawings

Quality living derives from details of life. Though small the bathroom is, great knowledge it contains.

Every design, every technology, only to let you have the best experience. Let you enjoy quality living of "bath" !

Product Model

_BUH1620 _BUH1420 _BUH1418 _BUH1416 _BUH1216




BUH1420





BUH1416

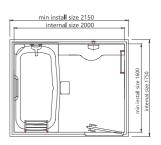


0

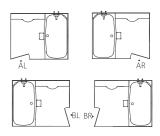


02 | PREFAB BATHROOM UNIT



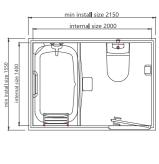


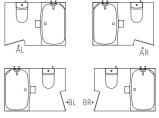
BUH1620





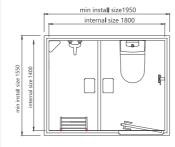


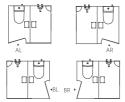


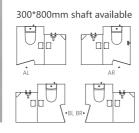




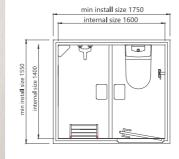
BUH1418

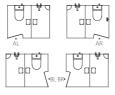




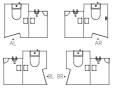


BUH1416





300*800mm shaft available





Standard parts

HOZY SERIES

Hardwares



NO: 070101074 Name: triangle supporter spec: 200*200*290 chrome plated brass



NO: 070101021 Name: towel rail spec: L=400 chrome plated brass



NO: 070102013 Name: shower rail spec: L=400 chrome plated brass



Name: paper winder spec: chrome plated brass



NO: 070102035 Name: shower rail (PARA) spec: L=400



NO: 070101046 Name: towel rail (PARA) spec: L=400



NO: 070104011 Name: side supporter (PARA) spec: 218*129*63







NO: 070104012 Name: diamond supporter (PARA) spec: 264*170*50

02 | PREFAB BATHROOM UNIT



NO: 050302097 Name: shower bath spec: ART1794



NO: 050303022 Name: shower bath spec: ART1723

WC



NO: 050101205 Name: closestool spec: 8651 the drainer 305mm

color options Wall colors Mirror dover stone |Mirror light oak | | Mirror sea fog | Wall colors Mirror jazz white Mirror bianca Floor colors Four squares Gridding light gray light gray BUH1216/BUH1416 /BUH1418 BUH1420/BUH1620



LUZY SERIES

Standard parts Color options Technical drawings

After years of precipitation, we have selected the customized styles of domestic and foreign brands.

Select the most popular classic style.

As small as 1014, the sparrow is small and but all-in-one.

Procurement cost, installation cost, time cost, maintenance cost.

Surpass the best comprehensive cost ratio of traditional bathroom.

Product Model





BUL1624

BUL1416





BUL1218maihe

BUL1116



BUL1020





BUL1720tinhe



BUL1419





BUL1720yihe

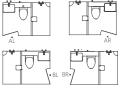




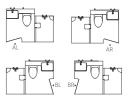
02 | PREFAB BATHROOM UNIT



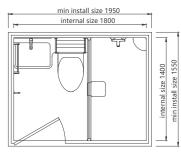


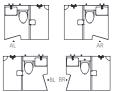


300*800mm shaft available

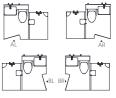








300*800mm shaft available



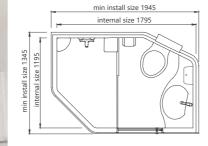
029•030

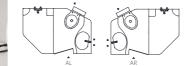




Ē 1.5 =

BUL1218 maihe



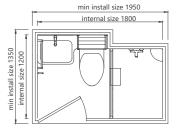


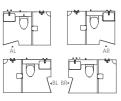




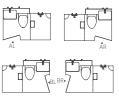


02 | PREFAB BATHROOM UNIT



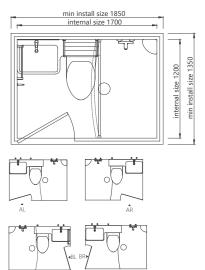


300*800mm shaft available

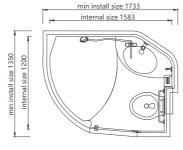









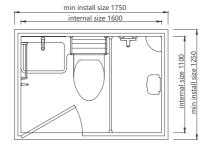


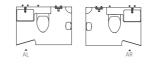


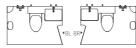




BUL1116





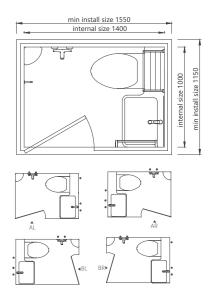




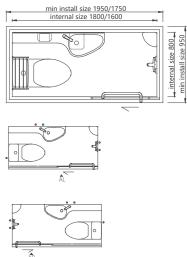




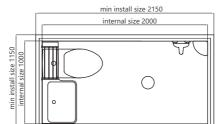
BUL1014

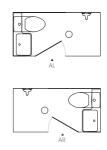


BUL0818 /0816



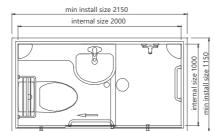








BUL1020 jinjiang





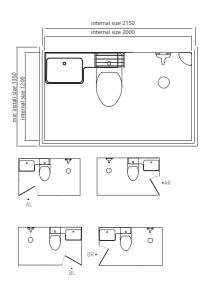




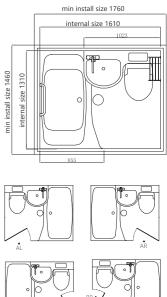


02 | PREFAB BATHROOM UNIT

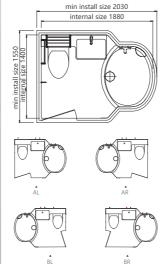






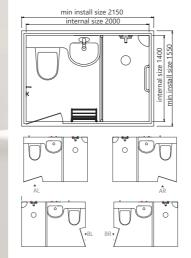




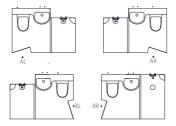




BUL1420 jinjiang



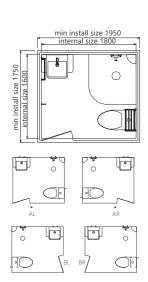
300*800mm shaft available







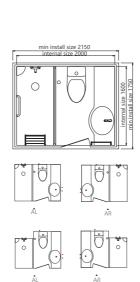
02 | PREFAB BATHROOM UNIT



BUL1618

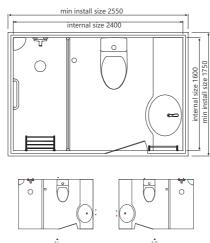
BUL1618gelin

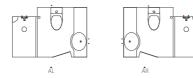






BUL1624



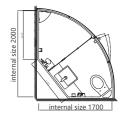


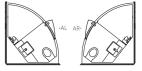




02 | PREFAB BATHROOM UNIT

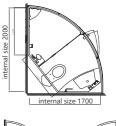
BUL1720tinghe

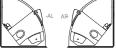






BUL1720yihe





Standard parts

LUZY SERIES

Bathroom Pendant







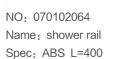
NO: 070104017 Name: triangle supporter Spec: ABS 248*248*22

NO: 070104008 Name: side supporter Spec: ABS 236*118*27

NO: 070105006 Name: paper winder Spec: ABS 165*98*85




NO: 070101077 Name: towel rail Spec: ABS L=400



Тар



NO: 050301094 Name: faucet tap Spec: KY800302



NO: 050301095 Name: shower bath Spec: KY800307



NO: 050301040 Name: faucet tap Spec: electroplate





NO: 030304092/030304095 Name: P basin (L) Spec: L=1000/1200

NO: 030304093/030304094 Name: P basin (R) Spec: L=1000/1200





NO: 030104076 Name: SMC basin Spec: L=600

Spec: L=1130

WC



NO: 050101015 Name: closestool

02 | PREFAB BATHROOM UNIT





NO: 030304007/030304003 Name: 1 basin (L/R) Spec: (only for 1215)



NO: 030404044/030404046 Name: 2 basin (L/R)



NO: 030304039/030304040 Name: 3 basin (L/R) Spec: (only for1218maihe/jiuhe)

Spec: 618 the drainer 305mm



NO: 070104011 Name: closestool Spec: C332104 the drainer 230mm

color options





ANZY SERIES

Standard parts Color options Technical drawings

Special development and Research on the elderly apartment and hospital medical treatment

Focus on the health and well-being of the elderly people in China as the basic starting point

The mission is to explore the innovative development model of China's comfortable and old livability.

Leading the way for scientific development in China's elderly medical treatment.

0430044

Product Model

_BUN1624 _BUN1622 _BUN1418 _BUN1218





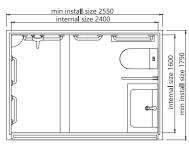


















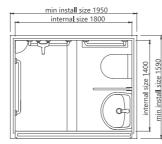


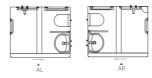
min install size 2350 internal size 2200



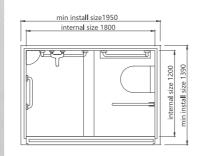


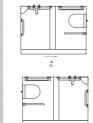
BUN1418





BUN1218



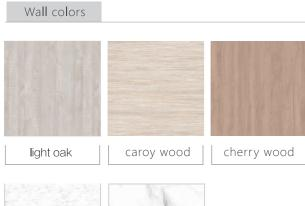




02 | PREFAB BATHROOM UNIT



color options





Floor colors





02 | PREFAB BATHROOM UNIT

LEZY SERIES

Standard parts Color scheme Technical drawings

Good life comes from ordinary, beauty lies in sublimation. LOZY is mainly suitable for notels, integrated housing and other areas, and create a kind of beauty and happings, within in the outer bathing experience functionary life, as the name "LOZY " means free and unfettered joy.

049•050

Product Model

_BUE1624 _BUE1422 _BUE1416 _BUE1224 _BUE1220 _BUE1219 _BUE1022







BUE1220

BUE1224





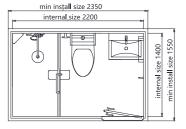


BUE1022





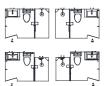


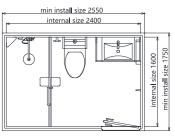


BUE1422



300*800mm shaft available

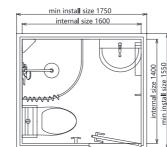


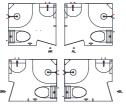






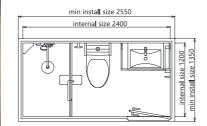
BUE1416

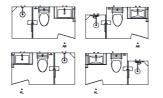




BUE1224











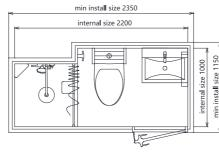


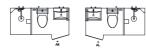


02 | PREFAB BATHROOM UNIT

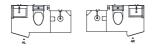



BUE1022





300*800mm shaft available





color options

055 • 056

Technical drawings

单位 (mm)		长边尺寸					
		1600	1900	2000	2200	2400	
短边尺寸	1000						
	1200						
	1400						
	1600						



02 | PREFAB BATHROOM UNIT



Color scheme

Using details to express excellence. SUZY series unit bathrooms supply a reasonable space layout according to customers' requirement. SUZY provides you with a high-end but not luxury,cozy but legant lifestyle.

)57 • 058

Product Model

_BUX1624 _BUX1418 _BUX1424 _BUX1524 _BUX1618 _BUX1518









BUX1524

BUX1618



BUX1518

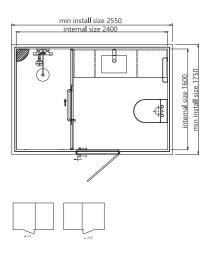







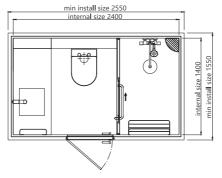








BUX1424





BUX1524

0

min install size 2550 internal size 2400 0



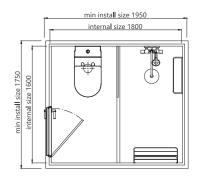






02 | PREFAB BATHROOM UNIT












061•062

Color scheme




Ceramic Plate Colour (Floor, Wall)












Titlis





02 | PREFAB BATHROOM UNIT





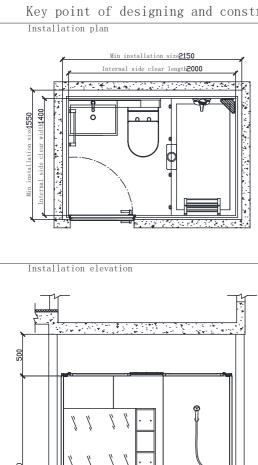
2'-8" OR-LOOR ND FLOOR:

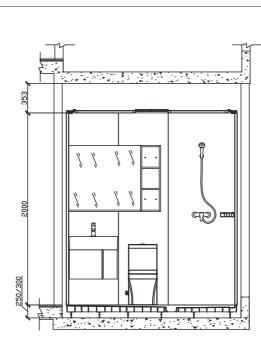
03 | TECHNICAL POINTS

Installation process

Architecture point Water supply and drain away point Heating and ventilate point Electric appliance point Construction point







Horizontal drain style:

Min installation size: is equal to internal size clear length/width + $100/150 \mathrm{mm}$

(there's a little difference between different model) .

Vertical drain style: ${\rm H}{\geqslant}\,h\,({\rm wall\ board\ height})$ +600mm(ceiling, aplliance & water supply pipe height and base panel height)

എ) 🚥

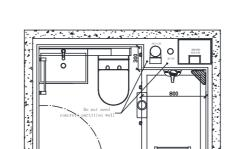
Piping shaft plan

0

For most of COZY bathroom units, we can set pipes such as air pipe, waste water pipe, ventilation pipe, water supply pipe into the pipe shaft. The common size of COZY bathroom units pipe shaft is 300mm*800mm, 200mm*600mm.

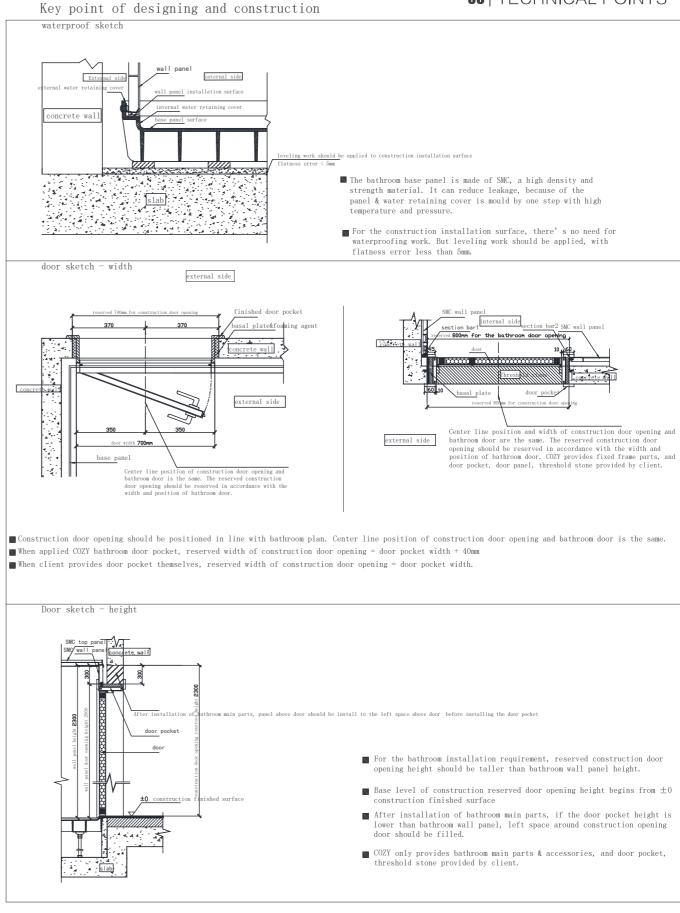
Whether COZY bathroom unit models have pipe shaft is depend on the structure of base panel. Different model is different from one another. You can consult COZY for the details.

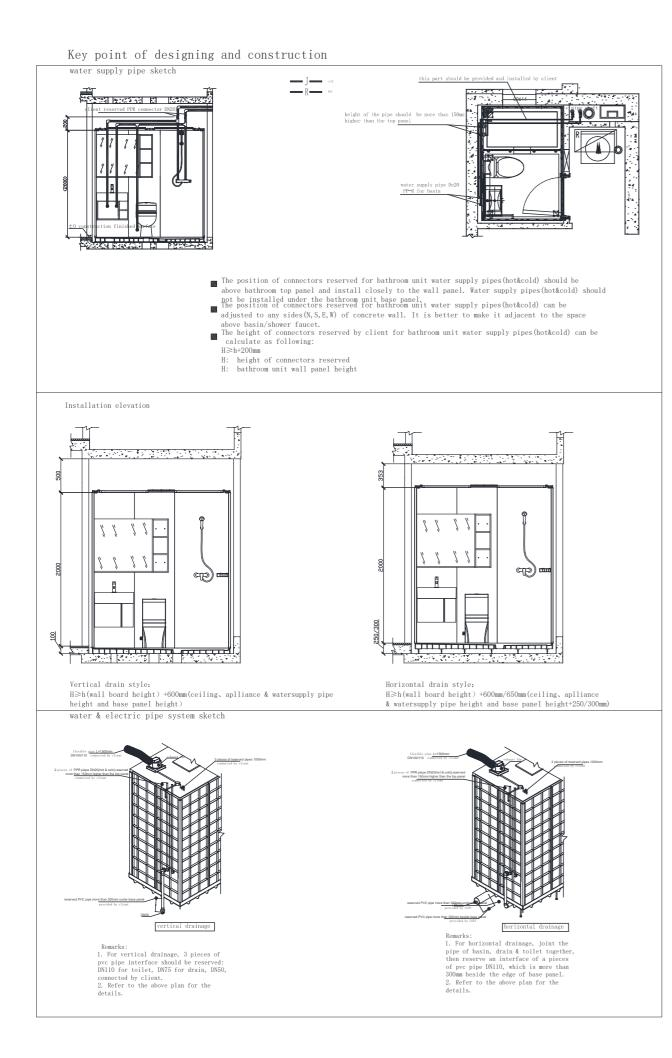
When pipe shaft is in the internal size of bathroom, we can move the non-structural wall of the shaft and apply the bathroom unit wall board as partition wall for it. It's space & costing saving.

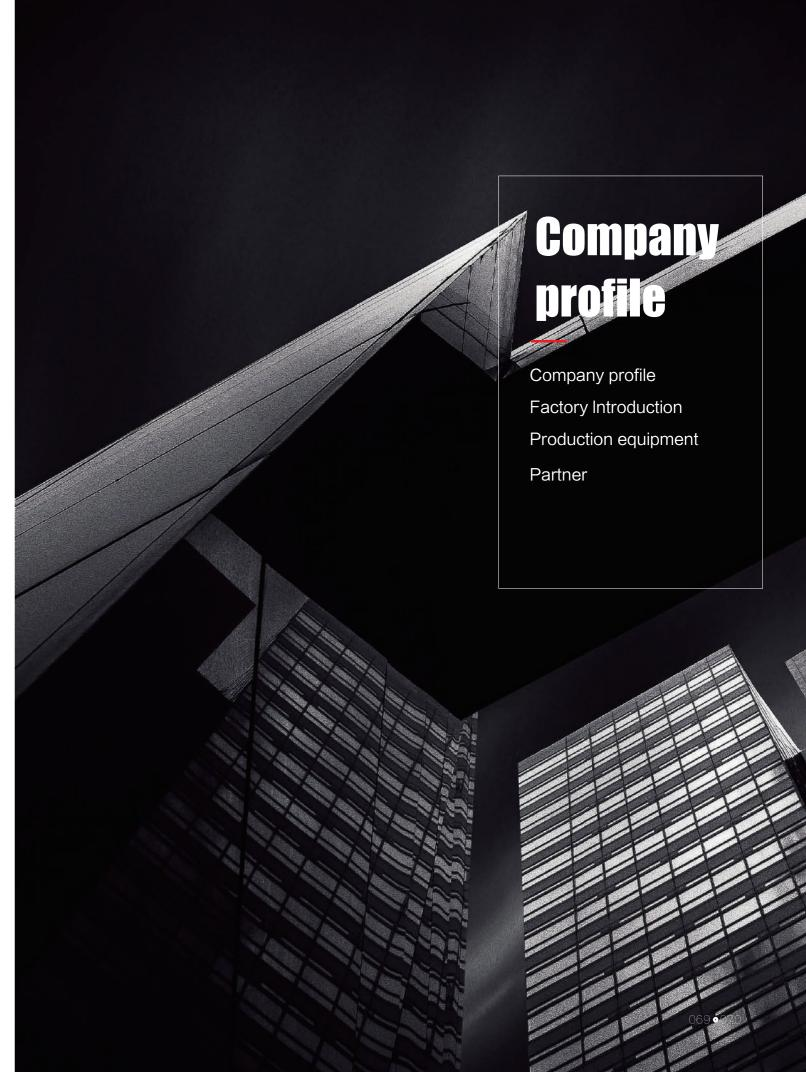


H≥h(wall board height) +600mm/650mm(ceiling, aplliance

& watersupply pipe height and base panel height+250/300mm)









Company profile

Since established in 2006, Suzhou Cozy House Equipment Co., Ltd is always devoting itself to development of Chinese housing industry modernization and has more than 300 national patents. Cozy is Awarded "National Housing industrialization Base", "National Assembly Building Industry Base", "National High-tech Enterprise", "intellectual property Management System Certification", "Jiangsu Enterprise Engineering Technology Research Center", "Industrial Design Center". "Enterprise Technology Research and Development Center" and other honorary titles.

COZY services more than 30 countries and areas with assembly building interior products.

Based on bathroom pods and system kitchen, Cozy has 9 systems with own R&D and production for fine decoration real estate, hotel apartment, medical aged care, tourism industry and outdoor facilities, etc. Cozy always insists on producing products that can help users create value, reduce power and waste. Increase 70% construction efficiency! Reduce 90% construction decoration garbage! Save 30% materials. Improve your living quality and create a better, economicand environmental-friendly society.



Cozy will continue to aim at becoming a leading enterprise in the assembly housing internal products, Combining design, products, construction and technology to create the ecological manufacturing concept of "one R&D center and three cores", setting up a housing products R&D center, factories in Jiangsu, Suzhou, Anhui Wuhu Industrial Park,4 more production bases are being built in Hebei Hengshui, Hubei Guangshui, Chongging Rongchang, Guangdong Longchuan. Cozy also owns a Decoration company named Qinco and creates COZY internet technical service platformUhousing, an App for housing products. Improving prefabricated housing interior industry layout and becoming the facilitator of Chinese housing products.




Suzhou production base 100 thousand sets.



whole year Prefab Bathroom Unit production annual Prefab Bathroom Unit production capacity is type for top five Japanese bathroom manufacturer.

Xiangcheng production base Wuhu cozy factory went into operation in the end of In June 2008, Suzhou COZY factory went into In May 2012, Xiangcheng COZY company went into 2012, The total planning area is 640,000m⁴, and the production, and our factory area is 66,667m⁴, the operation, it designed and produced HOUSETEC



Hubei Guangshui production base

Wuhu production base

capacity is 300 thousand sets.




Hebei Hengshui production base Our factory area is 226,667m², the Our factory area is 200,000m², the base annual Prefab Bbthroom Unit produc- annual Prefab Bbthroom Unit produc- Our factory area is 118,000m², the Our factory area is 1333,33m². tion capacity is 100 thousand sets. tion capacity is 250 thousand sets.





Guangdong Longchuan production Chongqing Rongchang production annual Prefab Bbthroom Unit production capacity is 100 thousand sets.




Production equipment









04 | ABOUT US

SMC production line VCM production line Wood production line Warehousing logistics

Partner



04 | ABOUT US